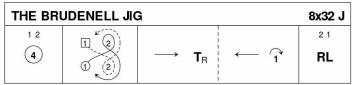
#### THE BRUDENELL JIG (J8x32) 2C (4C set)

- 1-8 1s+2s circle 4H round & back
- 9-16 1s dance Fig of 8 round 2s
- 17-24 1s lead down for 2 bars, turn RH, lead up & cast to 2nd places
- 25-32 2s+1s dance R&L

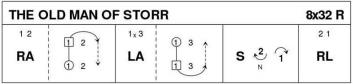


Brenda Burnell, RSCDS Graded Book 2.3

2C/4C longwise set

## THE OLD MAN OF STORR (R8x32) 3C (4C set)

- 1- 8 1s+2s dance RH across, 1L followed by partner casts 1 place & 1L crosses to 2nd place opposite sides
- 9-16 1s+3s dance LH across, 1L followed by partner casts down 1 place & 1L crosses to 3rd place own side
- 17-24 1s set, dance up to top & cast to 2nd place
- 25-32 2s+1s R&L



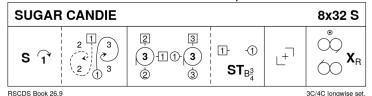
Roy Goldring, 1980, RSCDS Childrens Book .6

3C/4C longwise set.



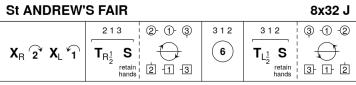
## SUGAR CANDIE (S8x32) 3C (4C set)

- 1-8 1s set & cast 1 place, cross passing LSh & cast RSh round their 1st corner into centre ending BtoB (Lady facing up, Man down)
- 9-16 1L circle left with 2s & 1M with 3s, turn to face partner & set, 3/4 turn partner 2H to end facing 1st corners
- 17-24 1s turn 1st corner RH, partner LH, 2nd corner RH, partner LH & end facing 1st corners
- 25-32 1s dance Reel of 3 on opposite sides passing 1st corner LSh & cross RH to 2nd place own sides



ST ANDREW'S FAIR (J8x32) 3C (4C set)

- 1- 8 1s cross RH, cast 2 places, cross LH below 3s & cast up to 2nd place own sides
- 9-16 2s+1s+3s 1/2 turn RH retain hands & all set (M face down & L up) 2L leads Ladies across & down own side **while** 3M leads Men across & up
- 17-24 3s+1s+2s circle 6H round & back
- 25-32 3s+1s+2s 1/2 turn LH retain hands & all set (M face up & L down) 2L leads Ladies across & up own side while 3M leads Men across & down



R Goldring, 1980, RSCDS 5/1982

3C/4C longwise set.

# THE DEIL AMANG THE TAILORS (R8x32) 3C (4C set)

- 1-8 1s+2s set & dance RH across 1/2 way, set & dance LH across 1/2 way back to place
- 9-16 1s lead down the middle & back to top
- 17-24 1s+2s dance Allemande
- 25-32 2s+1s+3s circle 6H round & back

THE DEIL A	8x32 R			
S RA	S LA	<b>→</b>	1 2 <b>A</b>	2 1 3

Davies Collection, RSCDS Book 14.7

3C/4C longwise set

#### THE LEA RIG (S8x32) 2C (4C set)

- 1-16 1s dance full Petronella figure back to place **while** 2s step up bars 1-2, set bars 3-4, then follow 1s. 2s petronella turn to 2nd place on bars 15-16
- 17-24 1s lead down centre of set & back to top
- 25-32 1s+2s dance RH across once round & 1/2 Diamond Poussette to change places

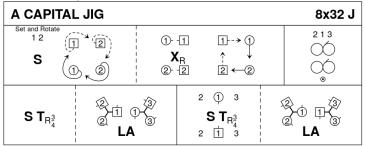
THE LEA RIG 8x32 S				
1 2	1		1 2	12
$\Diamond$	2- \( \rightarrow -2 \)	$\underset{R}{\longrightarrow}$	RA	₽
2C start on bar 3	由			i I

RSCDS Book 21.5

2C/4C longwise set

#### A CAPITAL JIG (J8x32) 3C (4C set)

- 1-8 1s+2s Set & Rotate & end 1s facing up, 2s down:Set, rotate singly & dance on 1 place clockwise,
  change places RH on sides & dance on 1 place to
  own sides (1s in 2nd place facing up)
- 9-16 1s dance reels of 3 on own sides (RSh to 2s)
- 17-24 1s set & turn 3/4 RH to face own sides, 1s dance LH across (1L with 2s, 1M with 3s) to end 2nd place opposite sides
- 25-32 1s set & turn 3/4 RH to face opposite sides, 1s dance LH across (1M with 2s, 1L with 3s) ending 2nd place own sides

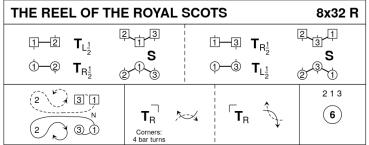


Tine Mackay, RSCDS 5/2009

3C/4C longwise set.

## THE REEL OF THE ROYAL SCOTS (R8x32) 3C (4C set)

- 1- 8 1s 1/2 turn 2s on sides (1M RH 1L LH) to face out, 2s+1s+3s set, 1s 1/2 turn 3s on sides (1M LH 1L RH) end 3s facing out & 2s+3s+1s set
- 9-16 1s followed by 3s dance up between 2s, cast down 1 place, dance in & 1s cast up to 2nd place 3s end in 3rd place
- 17-24 1s turn 1st corners RH, pass partner RSh turn 2nd corners RH & cross passing partner RSh to 2nd place own sides
- 25-32 2s+1s+3s circle 6H round & back




Roy Goldring, 1983, RSCDS Leaflet 7

3C/4C longwise set.

#### INVERCAULD'S REEL (S8x32) 3C (4C set)

- 1-8 1s set, cast 1 place & dance 1/2 Figs of 8 round 3s
- 9-16 2s+1s dance R&L, 1s end facing 1st corners
- 17-24 1s set & turn 1st corners, set & turn 2nd corners
- 25-32 1s dance reels of 3 on sides giving LSh to 1st corners & cross to places



Alexander Bowman, 1758, RSCDS Book 11.10

3C/4C longwise set



### GRANVILLE MARKET (J8x32) 3C (4C set)

- 1-8 1s+2s dance RH across & LH back
- 9-16 1s cross RH & cast 1 place, 1s dance 1/2 Fig of 8 around 2s & end facing 1st corner
- 17-24 1s turn corners RH & pass RSh to face 2nd corners, 1s turn 2nd corners RH & pass RSh to end 2nd place own sides
- 25-32 2s+1s+3s circle 6H round & back

GRANVI	LLE	MARKET	1		8	3x32 J
'-	12 L <b>A</b>	X <sub>R</sub> 1	2 1	T <sub>R</sub> №	T <sub>R</sub>	213

Elinor M Vandegrift, RSCDS Graded Book 2.18

3C/4C longwise set

## DA RAIN DANCIN' (R8x32) 3C (4C set)

- 1-8 1s dance down below 3s, cast up round 3s to 2nd place own side, 2s+1s+3s set & cross RH
- 9-16 1s dance up round 2s & cast down to 2nd place opposite sides, 2s+1s+3s set, 1s turn LH to face 1st corners **while** 2s & 3s cross LH
- 17-24 1s dance 'Hello-Goodbye' setting with 1st corners & 3/4 turn RH to face 2nd corners, 1s dance 'Hello-Goodbye' setting to 2nd corners & 3/4 turn RH to end 2nd place own side
- 25-32 2s+1s+3s circle 6H round & back

DA RAIN DANCIN' 8x32 F					8x32 R
	213		l	2 <sub>x</sub> 1 <sub>x</sub> 3 <sub>y</sub>	2 <sub>x</sub> 3 <sub>x</sub> 1 <sub>x</sub>
2, 1	S X <sub>R</sub>	1 <sub>N</sub>	7	S	$\mathbf{X}_{L}$ $\mathbf{T}_{L}$
2	① 3		2	3	2 1 3
<b>S</b> 2	<b>T</b> <sub>R<sup>3</sup></sub>	S	① <b>T</b> F	3 3	6

Ron Wallace, 1991, Whiteadder Collection

3C/4C longwise set.

#### SEANN TRIUBHAS WILLICHAN (S8x32) 2C (4C set)

- 1-8 1s cast & dance down behind own lines, turn outwards & dance back to top
- 9-16 1L+2M set & change places RH while 1M+2L change places & set; repeat
- 17-24 1s lead down for 2 steps, turn RH, lead up to top & cast to 2nd place
- 25-32 2s+1s set & turn partner 2H opening out to circle 4H round to left

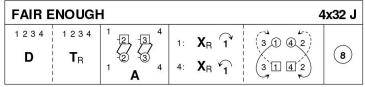
SEANN TR	8x32 S		
11 2 3 4 10 2 3 4	(1) (2) S X <sub>R</sub> X <sub>R</sub> S (2) (1)	$\begin{array}{c c} R & \xrightarrow{R} & T_R & & 1 \end{array}$	<b>S T</b> <sub>B</sub> (4)

Thomas Wilson, 1816, RSCDS Book 27.9

2C/4C longwise set.

#### FAIR ENOUGH (J4x32) 4C set

- 1-8 All 4 couples DoSiDo. All turn partners RH, 2s+3s end in middle facing up in allemande hold, 1s+4s end on sides
- 9-16 2s+3s dance allemande
- 17-24 1s+4s cross RH, cast down/up (3s & 2s step up/down) & 1s+4s dance 1/2 Figs 8 round end couples (1s round 3s, 4s round 2s)
- 25-32 All circle 8H round & back

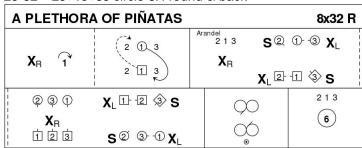


Liza Halpenny, 2014, RSCDS Book 51

4C/4C longwise set.

# A PLETHORA OF PIÑATAS (R8x32) 3C (4C set)

- 1-8 1s cross RH, cast 1 place, 1L dance half Fig of 8 with 2s **while** 1M dance half Fig of 8 with 3s
- 9-16 2s+1s+3s dance Arandel
  - ` 9-12 All cross RH, 2L+1L also 1M+3M change places on sides LH while 2M+3L (1st corner persons) set to each other
  - `13-16 All cross RH, 1L+2L also 3M+1M change places on sides LH while 2M+3L (1st corner persons) set
  - 1s omit polite turn
- 17-24 2s+1s+3s dance RSh reels of 3 on sidelines with 1M passing 2M RSh and 1L passing 3L RSh
- 25-32 2s+1s+3s circle 6H round & back

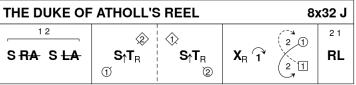


Tom Halpenny, 2014

3C/4C longwise set

# THE DUKE OF ATHOLL'S REEL (J8x32) 2C (4C set)

- 1-8 1s+2s set, dance 1/2 RH across, set & dance 1/2 LH across back to places
- 9-16 1M+2L set advancing & turn RH back to places, 1L+2M set advancing & turn RH back to places
- 17-24 1s cross RH, cast to 2nd place & dance 1/2 Fig of 8 round 2s to 2nd place on own sides
- 25-32 2s+1s dance R&L



Skillern, 1776, RSCDS Book 16.3

2C/4C longwice co

## THE REEL OF THE 51ST DIVISION (R8x32) 3C (4C set)

- 1-8 1s set & cast below 3s, lead up to face 1st corners
- 9-16 1s set & turn 1st corners RH to balance in diagonal line, set & 1s turn LH to face 2nd corners
- 17-24 1s set & turn 2nd corners RH to Bal-in-Line, set & 1s turn LH to 2nd place own sides
- 25-32 2s+1s+3s circle 6H round & back

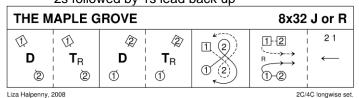
THE REEL OF THE 51st DIVISION				
	S 2 1	S T <sub>R</sub> B T <sub>L1<sup>1</sup><sub>4</sub></sub>	S T <sub>R</sub> B T <sub>L</sub>	213

Jimmy Atkinson & Peter Oliver, 1940, RSCDS Book 13.10

3C/4C longwise set

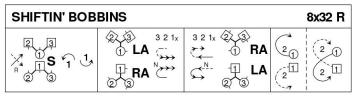
## THE MAPLE GROVE (J8x32) 2C (4C set)

- 1-8 1W+2M dance back to back then turn RH
- 9-16 1M+2W dance back to back then turn RH
- 17-32 1s dance Fig of 8 round 2s
- 25-32 1s followed by 2s lead down the middle, 2s followed by 1s lead back up



#### SHIFTIN' BOBBINS (R8x32) 3C (4C set)

- 1- 8 1s cross RH to double triangle position with 2s+3s & set, 1s cast up to top & dance down until they are between 2s & 3s
- 9-16 1L dances RH across with 2M+3M **while** 1M dances LH across with 2L+3L, 1s followed by 2s+3s dance down centre
- 17-24 3s followed by 2s+1s dance up & 3s+2s cast down to places, 1L dances LH across with 2M+3M while 1M dances RH across with 2L+3L
- 25-32 1s dance up to top & cast down to 2nd place opposite side, 1s dance 1/2 Fig of 8 around 2s to end in 2nd place on own sides



Roy Clowes, Ormskirk Book 6

3C/4C longwise set

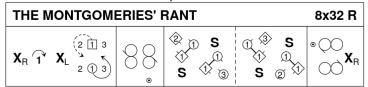
## NEW YEAR JIG (J8x32) 3C (4C set)

- 1- 8 1s dance Fig of 8 on own sides (pass 2s RSh to start).1L ends facing out
- 9-16 Reels of 3 on sides (1s+2s pass RSh to start).1L end facing out
- 17-24 1L followed by 1M dances behind 2L, up between 2s, behind 2M, across set to 2nd place own side (2s step up 23-24)
- 25-32 1s+3s dance RH across. 2s+1s dance LH across. 1L finishes facing out, ready to start again

NEW YEAR JIG			8x32 J		
[1] 2\(3)	$\sim$	1 2 4 3	13	2 1	
			RA	LA	
$(1) 2 \times 3$		1 2 3			
Maureen Robson, 1995, RSCDS	Book 51	1	3	C/4C longwise se	

# THE MONTGOMERIES' RANT (R8x32) 3C (4C set)

- 1-8 1s cross RH & cast down to 2nd place (2s step up), cross LH & 1L casts up while 1M casts down
- 9-16 1s dance reels of 3 across, 1L with 2s (RSh to 2M) & 1M with 3s (RSh to 3L)
- 17-24 1s NHJ (Lady on Mans left) set to 2L & turn inwards to set to 3M, set to 3L & turn inward & set to 2M. End facing own 2nd corner (1L pull back LSh to face down)
- 25-32 2s+1s+3s dance reels of 3 on opposite sides 1s giving RSh to 2nd corner, 1s cross RH to 2nd place own sides

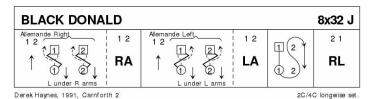


Castle Menzies, 1749, RSCDS Book 10.1

3C/4C longwise set.

#### BLACK DONALD (J8x32) 2C (4C set)

- 1-8 1s+2s Allemande Right (adv for 2, give RH to ptnr & Lady turns under M's arm, Lady dances back to place **as** Man retires), 1s+2s dance RH across
- 9-16 1s+2s dance Allemande Left (repeat giving LH) & dance LH across
- 17-24 1M followed by partner casts 1 place, crosses up & casts round 2L to end on own sides in 2nd place
- 25-32 2s+1s dance R&L



### CIRCLE (OSLO) WALTZ (W4x32) (single circle)

- 1- 16 Taking hands, all advance for one, retire for one; then men pass the woman on their left across to their right (in two bars).
  Repeat three times. Finish facing new partner, holding both hands.
- 17-24 All balance toward to the center, balance away from the center; turn toward the center to circle away from partner (finish facing, both hands). Balance away from the center, balance toward the center; turn away from the center to circle away from partner. Finish facing, ballroom hold.
- 25-32 Step-close-step toward the center, step-close step away from the center. Partners waltz in a small circle for four bars. Finish opened out into single circle with woman on right side of partner.

SYMBOLS		
Top of Set is on Left  2, 4 & 8 bar Phrase Boundaries  Ladies Numbered & facing as shown Inactive if grey  Ladies' Path Men's Path	2 1x 3  Dancing Couples (x = Crossed Over)  1, 2, 3, 4th Corners  Simultaneous Movements  Sequence  Leading Man  Half Figure	Advance, Retire  Advance & Retire  Down and Up  Cast Off, Up (1, 2 places)  Lead Down, Up  Long cast (4 bars)
One Hand Joined Both Hands Joined Promenade Hold Allemande Hold Make Arch	Circle, 4 Hands Round & Back Circle Left, Right Chase Clockwise, Anti-clockwise Reels of 3, 4 (1C entry shown)	Ladies' Chain  Men's Chain  Turn 1st Corner, Partner, 2nd Corner, Partner  Clap  Petronella
A Allemande B Balance in Line D Do-si-do (Back to Back) DT Double Triangles HS Highland Schottische LA RA Left, Right Hands Across	P Poussette PROM Promenade R Repeat RL Rights & Lefts S Set T Turn X Cross	Suffixes: B Both Hands L Left Hand R Right Hand N Nearer Hand X Crossed Hands Petronella Advancing Rotating